ICR HV500-75 Near-Field Microprobe 200 kHz to 1 GHz





Short description

The probe is used to measure magnetic fields at extremely high resolution and sensitivity. The optimal distance to the object being measured is < 1 mm. Using the ICR HV500-75 a higher output signal in the lower frequency range is generated (in comparison to ICR HV500-6). The measuring coil is vertically aligned within the probe head.

The probe head is shielded against electric field coupling. A preamplifier is integrated in the probe housing, which is powered by the BT 706 bias tee. Adjustment screws on the housing allow manual alignment of the probe tip to the probe housing.

The probe supports the collision protection function of the Langer scanners,

which stops the movement during vertical travel if the device under test is touched.

The housing can also be mounted on commercially available testers.

Attention! The tip is very sensitive to impact due to its construction, therefore we recommend positioning the probe through an automatic positioning system.

Technical parameters

Frequency range	200 kHz 1 GHz
Resolution	300 μm
Internal diameter	500 μm

ICR HV500-75 Near-Field Microprobe 200 kHz to 1 GHz



Frequency response

Frequency response ICR HV500-75 @ Stripline width 20 μm, distance 20 μm

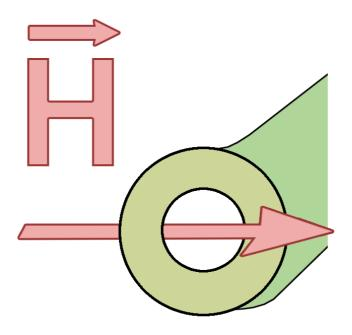
-20 μm, distance 20 μm

-40 μm, distance 20 μm

-40 μm, distance 20 μm

Frequency [MHz]

Measuring principles



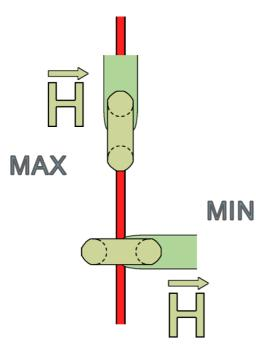
ICR HV500-75

Near-Field Microprobe 200 kHz to 1 GHz



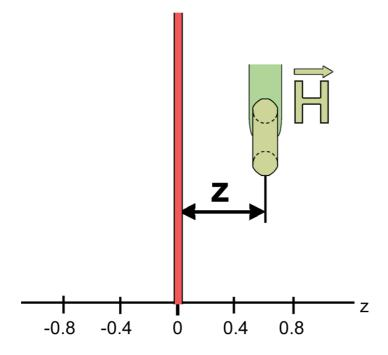
Design, view 1





Design, view 2

Stripline



ICR HV500-75 Near-Field Microprobe 200 kHz to 1 GHz



Transverse profile

